

Sustainability @Continental



www.continental.com

Our Group Vision

Creating value for a better tomorrow

CREATING VALUE FOR A BETTER TOMORROW.

OUR TECHNOLOGIES. YOUR SOLUTIONS.
POWERED BY THE PASSION OF OUR PEOPLE.

Our Group Strategy

Emerge as a Winner of the Transformation



Strengthen operational performance

- Differentiate our portfolio
- Turn change into opportunity

- Right-size cost structure
- Commit to efficiency and quality

- Win in growth businesses
- Manage value businesses for profitability and cash

Public

> Embrace sustainability (**)



Focus on passion to win and transparency and ownership



Ambitious

Create positive impact by committing to circular economy, carbon neutrality, emission-free mobility & industries and a responsible value chain

Compliant

Ensure compliance with applicable sustainability requirements based on systematic governance

Embracing Sustainability

Viable

Develop sustainable and scalable business matching the speed of our markets to foster our economic resilience

Passionate

Unleash the passion to contribute for a better tomorrow by inspiring people

Our Sustainability Ambition

Guiding rails in a complex environment



OUR KEY AMBITIONS

100% carbon neutrality along our entire value chain

100% emission-free mobility & industry (no harmful emissions)

🔯 100% circular economy

2 100% responsible value chain

by 2050 at the latest

and together with our value chain partners



+8 ESSENTIALS

Good working conditions

Green and safe factories

Innovations & digitalization

Benchmark in quality

Safe mobility

Long-term value creation

Sustainable management practices

Corporate citizenship

We will provide solutions matching the speed of our customers, industries and markets.



Implementation of the Sustainability Ambition

At all stages of the value chain



	Supply Chain	Own Operations	Products & Customers	End of Life
Carbon neutrality	•	•		•
Emission-free mobility and industry	•	•	•	•
Closed product and resource cycles	•	•	•	•
Responsible sourcing and business partnerships	•	•	•	•



Product example: Components for ID.4

Supply chain initiative example: Rubberway





100%

Carbon neutrality along our entire value chain





What Carbon Neutrality entails for Continental

Significantly limiting global warming is essential for mitigating climate change. For this, companies need to operate carbon-neutrally.

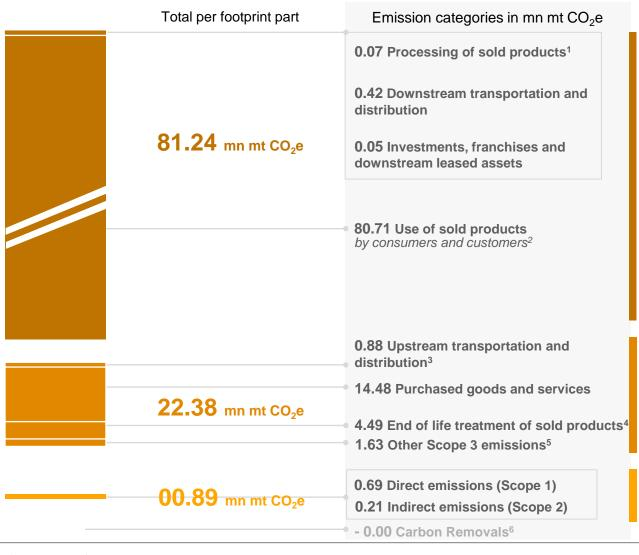
Continental is committed to the Paris Agreement and is aiming for

100% carbon neutrality by 2050 at the latest – along its entire value chain.



Focus Topic Carbon Neutrality

Total gross carbon footprint in 2023: ~104 Mio CO₂e



Customer and product use-related (Scope 3)

Backpack (Scope 3)

Own CO₂ emissions (Scope 1+2)

Carbon Accounting logic:

- Own CO₂ emissions (Scope 1 and 2)
- + Scope 3 backpack
- + Scope 3 customer and product use-related

= total gross carbon footprint

- Scope 3 customer and product use-related
 - Carbon removals

= total net carbon backpack



- Excluding the trading goods business within the Automotive group sector, ContiTrade within the Tires group sector and the industrial business within the ContiTech group sector due to an accounting approach that is currently missing. Due to these scope limitations, this category covers 85% of Continental Group sales in 2023. For the Automotive and ContiTech group sectors, emissions do not include the effects of methane (CH4) and nitrogen oxide (N2O) due to an accounting approach that is currently missing.
- 2 Indirect emissions in accordance with the GHG protocol. Some products in the Automotive group sector, especially electronics, consume eletricity in their use-phase and may also classify as direct use-phase emissions. They are included, but have not been considered independently in order to avoid doublecounting. In fiscal 2023, the conveyor business which is part of the industrial business of the ContiTech group sector-is included in the calculations for the first time. The remaining part of the industrial business of the ContiTech group sector is still excluded due to an accounting approach that is currently missing, Individual business operations that are insignificant in 6 terms of CO2 in the Automotive group sector (trading goods business) and Tires group sector (e.g., parts of the specially tires business, non-tire products and sold products of
- Contil rade) are still excluded. Due to trisse scope limitations, this category covers 87% of Continental Group sales in 2023. For the Automotive and Contil Fech group sectors emissions from passenger vehicles do not include the effects of methane (CH4) and nitrogen oxide (N2O) due to an accounting approach that is currently mission.
- Excluding the inbound logistics paid by the suppliers due to an accounting approach that is currently missing. Automotive group sector. End-of-life treating goods business within the Automotive group sector. End-of-life treatment for automotive parts is considered for car shredders but not beyond. Further treatments are not transparent. Large amounts of material mass, especially metals, are recycled. Due to these scope limitations, this category covers 98% of Continental Group sales in 2023. Other emissions include the reporting categories "Business travel," "Fuel- and energy-related activities (not included in Scope 1 or 2)." Waste generated in operations, "Capital goods," "Employee commuting" and "Upstream leased assets." Details in Sustainability Report.
- Only those negative CO2 emissions due to carbon removal that are purchased and used in the corresponding fiscal year as part of the Net|Zero|Now global customer program.

100% carbon-neutrality along the entire value chain latest by 2050

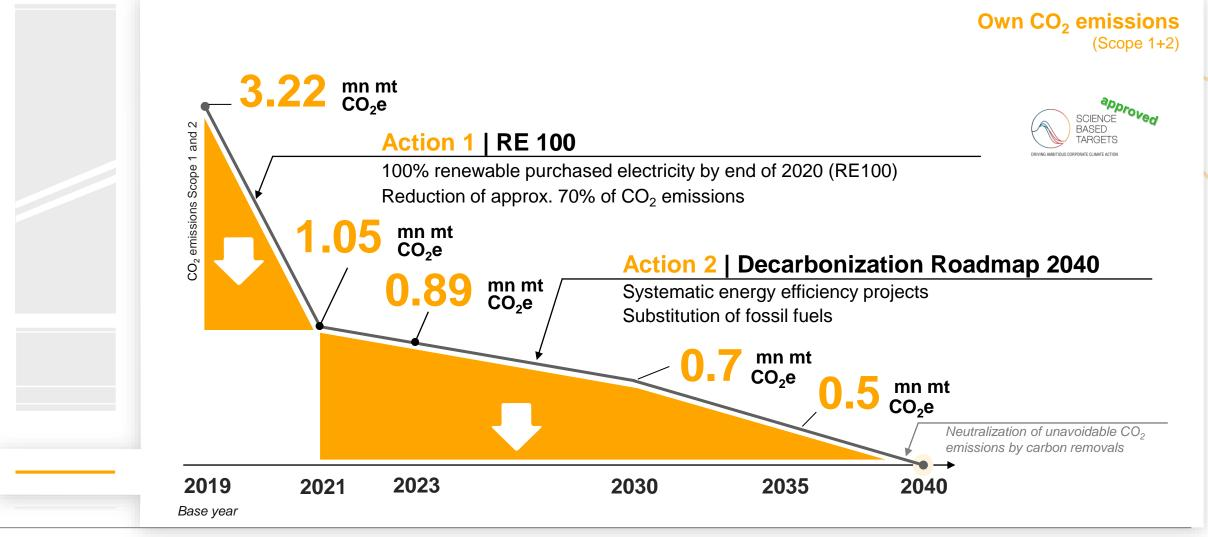


Sustainability © Continental AG 05.07.2024

Our goal 100% carbon-neutral own operations by 2040

Reduction path for own CO₂ emissions (Scope 1+2)

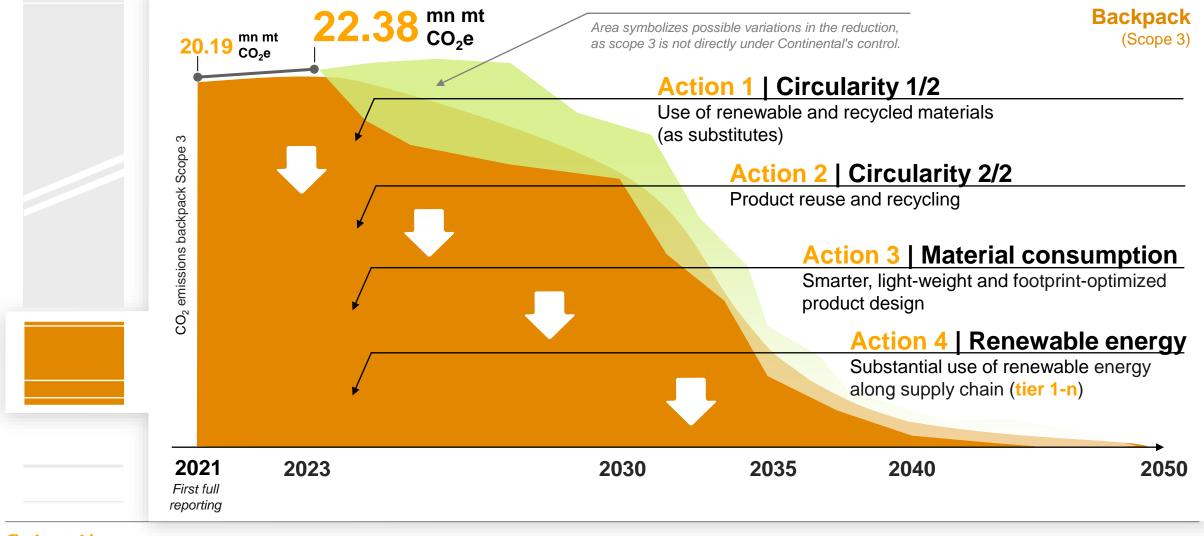




Our goal 100% along the entire value chain by 2050 at the latest

Reduction levers for Continentals gross CO₂ backpack (Scope 3)



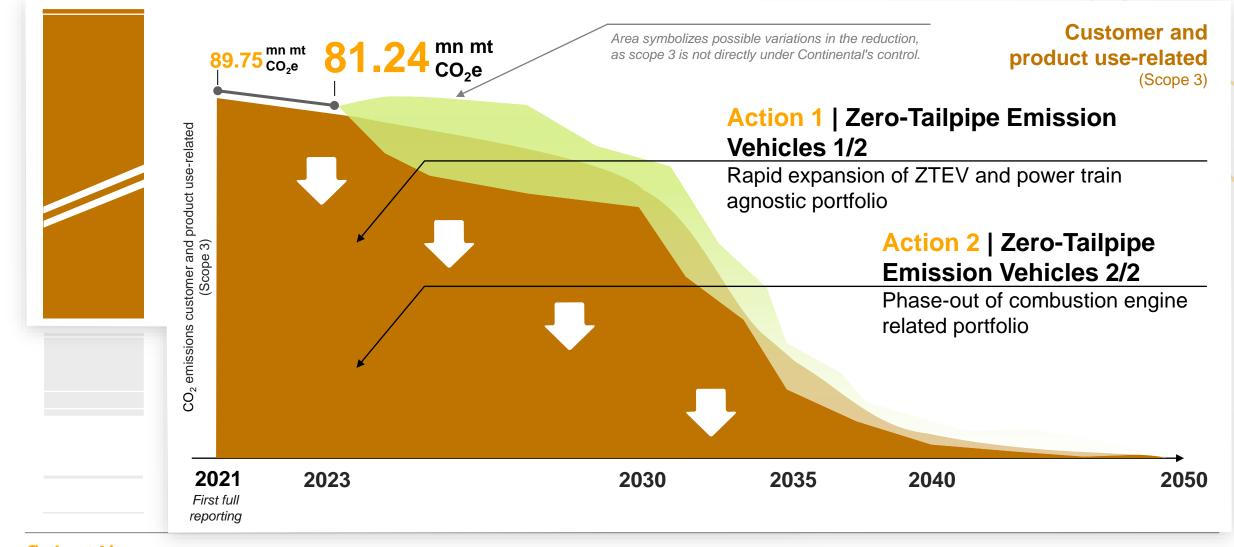


Public

Our goal 100% along the entire value chain by 2050 at the latest

Reduction levers for customer and product use-related CO₂ emissions (Scope 3)





Public



100%

Emission-free*
mobility and industries

*no harmful emissions






What emission-free mobility and industries entails for Continental

With the world's population growing, the demand for mobility and industrial production is also increasing. Given climatic developments and impact on human health, it is crucial that these avoid producing harmful emissions.

Together with our partners in the value chain, we want to achieve

100% emission-free mobility and industry by 2050 at the latest.



Focus Topic Emission-free mobility and industries

We are already a relevant player in emission-free mobility



Around 2 bn € allocated business with ZTEV vehicles in 2023

- High-performance computer
- Advanced surface materials
- Drum brakes with electromechanical parking brake function
- Sophisticated thermal management
- High performance tires
- And many more

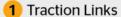


05.07.2024

Sustainability © Continental AG

Our ZTEV components for emission-free mobility

Exemplary Overview



- 2 Bearings for Powertrain
- 3 Primary and Secondary Suspension Systems for Railway Applications
- 4 Radar
- **5** Head-up Display
- 6 Driver Monitoring Camera
- 7 Actuators for Pantographs
- 8 Seat Upholstery
- 9 Folding Bellow Material
- 10 Pedestrian Protection System
- 11 Long-Range Radar for Intelligent Driving Functions
- 12 BEV Coolant Lines
- 13 Acceleration Sensors for Crash Detection
- 14 Electric Vehicle Engine Mounts
- Air Conditioning (Heating and Cooling System)

- 16 Acella® Lux Surface Material for Instrument Panel, Door Panel, Seat Covers
- 17 Radio Frequency Transceiver
- **18** Chassis Position Sensor
- **19** Spring Seat
- **20** Linear Passive Dampers
- 21 Wheel Speed Sensors
- 22 Summer and Winter Tires
- 23 Strut Mount
- 24 Bluetooth and UWB Transceiver
- 25 Full Digital Cluster-Silverbox (IC-Box)
- 26 Integrated Brake System MK C1
- 27 Smartphone Terminal/NFC Reader
- 28 Inertial Measurement Unit
- 29 Airbag Control Unit
- 30 Intelligent Glass Control

- 31 Door Control Units
- 32 Pressure Sensors for Side Crash Detection
- 33 Control Unit for Passenger Seat
- 34 Chassis Control Unit
- 35 Intelligent Battery Sensor
- **36** Broadcast Window Antennas
- 37 UWB Transceivers
- 38 ContiMobilityKit
- 39 Bicycle Tires
- **40** Bicycle Tubes





On the road to 100% emission-free mobility and industries

Examples contributing to our ambition





- Green Brake Caliper: Tailored to requirements of electrified vehicles. It significantly reduces residual braking torque, contributing to the reduction of CO₂ emissions in manufacturing and operation.
- MK C2: Second generation of electrohydraulic integrated braking system. 30 percent higher regenerative efficiency compared to conventional hybrid braking systems resulting in up to 5 grams less CO₂ emissions per kilometer traveled.



Urban Taraxagum bicycle tire: It is the first serial product made of dandelion rubber combining local production with minimal transport distances in the supply chain. As a bicycle tire, it is a ZTEV component



100%

Closed product and resource cycles





What a circular economy entails for Continental

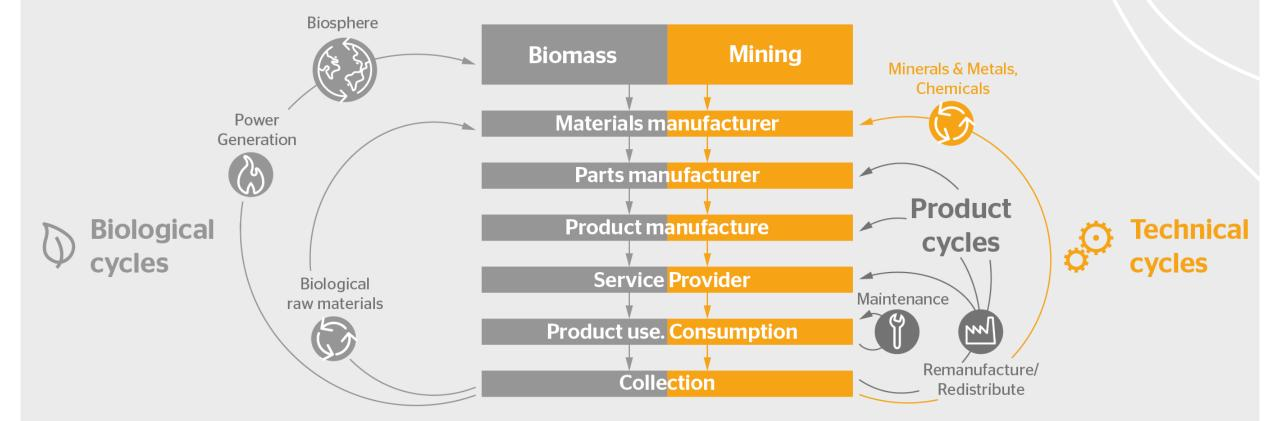
A circular economy will be the business model of the future. It can help to make limited resources infinitely usable and shape the economy in a way that treats resources sustainably. The aim is to close product and resource cycles and avoid waste at the end of a product's life.

By 2050 at the latest, we want to fully close our product and resource cycles together with our partners – and make circular economy a reality.



Focus topic circular economy

The concept of a circular economy



In a Circular Economy There is No Waste – Just Material in the Wrong Place



The concept of a circular economy

Examples for biological cycles





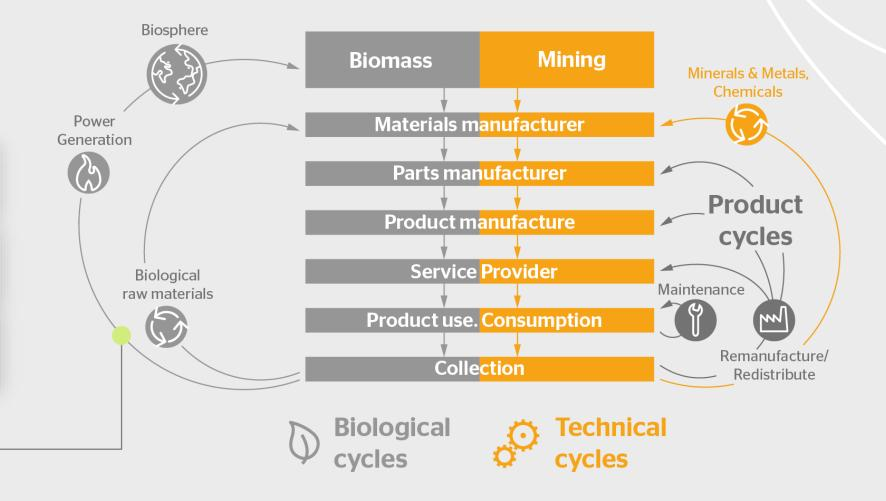
Eco rubber garden hose made of sugar cane ethylene



Bicycle tires made of natural rubber from dandelions



Upholstery fabric made from coffee grounds

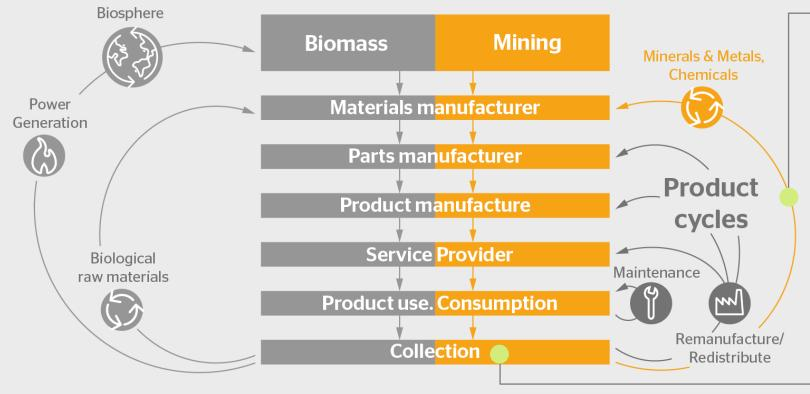




The concept of a circular economy

Examples for technical cycles







Recycled carbon black recovered from end-of-life tires



Retreaded tires for commercial vehicles



Remanufactured displays for longer use of the components



Refurbished air springs for urban trains in Hamburg







95% waste recovery quota in own operations until 2030

Circular economy in our own operations

Responsible handling of water and waste



Challenges

Water is an existential and important resource

Water scarcity and water scarcity risks in the value chain must be mitigated effectively

Reducing Waste

Saving

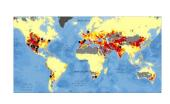
Water



- Globally around 90 billion tons of materials are used each year to fuel our economy
- Most of the resources follow a linear value chain model.
- Closed material cycles are necessary to mitigate negative impact on our business.

Approach

Risk-based targets for water security and a global framework for water programs:





The waste hierarchy

Maximum Avoid conservation of resources

Reuse

Reusing materials

Recycle

Recycling and 3 reprocessing materials

Objective

4 %

2 %

withdrawal per year based on sales in water stress high risk areas

reduction of water reduction of water withdrawal per year based on sales in water stress medium and low risk areas

2 %

reduction of waste generation per year based on sales


waste recovery quota by 2030



Public

100%

Responsible sourcing and business partnerships






What a Responsible Value Chain entails for Continental

Responsibility along the value chain means that each partner creates ecological, economic and social value for society - Referring both to our supply chain and customer relationships as well as to our own operations.

Continental strives for a

100% responsible value chain – together with our business partners and by 2050 at the latest.



Building a Responsible Value Chain

Embracing our responsibility towards human rights





Human rights are rights we simply have because we exist as human beings - they are not granted by any state. These universal rights are inherent to us all, regardless of nationality, sex, national or ethnic origin, color, religion, language, or any other status.

Life Food Education Health Work Liberty

- Human rights reach from the very basic as the right to life to those making life worth living
- As the environment affects the lives of humans, environmental protection is key for protecting human rights

Responsible Value Chain Due Diligence System (RVCDDS)

Areas of RVC Commitments







Labor Standards

- 1. No child labor
- 3. Equal treatment & anti-discrimination
- 5. Freedom of association

- 2. Fair payment
- 4. No forced labor & modern slavery
- 6. Working conditions



Security Practices

10. Responsible security practices



Environment

11. Environmental impacts

12. Waste handling



Safety and Health

7. Health and safety 8. Mercury 9. Persistent organic pollutants



Land Rights

13. Land rights

These rights must be protected in our own operations and supply chain

commitments



Responsible Value Chain Due Diligence System (RVCDDS)

Core Processes



Our Responsible Value Chain Due Diligence System aims to protect humans & the environment as detailed in our RVC commitments via roles, responsibilities & tasks along 7 core processes:

0 5	1	Strategy Development & Implementation	Define, implement and improve groupwide RVC strategy
血	2	Regulations Management	Monitor RVC regulations with groupwide relevance and act accordingly
	3	Risk Management	Analyze RVC risks and mitigate by preventive measures
4	4	Incident Management	Monitor potential RVC incidents and end violations
	5	Training	Guide and train employees and suppliers regarding RVC
	6	System Review	Review and consequently improve the system
	7	Reporting	Report in- & externally on the system and its findings



Public

Disclaimer

- > This presentation has been prepared by Continental Aktiengesellschaft based on the Annual Report 2023 and the Integrated Sustainability Report 2023. It has not been independently verified. It does not constitute an offer, invitation or recommendation to purchase or subscribe for any shares or other securities issued or to be issued by Continental AG or any subsidiary and neither shall any part of it form the basis of, or be relied upon in connection with, any contract or commitment concerning the purchase or sale of such shares or other securities whatsoever.
- Neither Continental Aktiengesellschaft nor any of its affiliates, advisors or representatives shall have any liability whatsoever (in negligence or otherwise) for any loss that may arise from any use of this presentation or its contents or otherwise arising in connection with this presentation.
- > This presentation includes assumptions, estimates, forecasts and other forward-looking statements, including statements about our beliefs and expectations regarding future developments as well as their effect on the results of Continental. These statements are based on plans, estimates and projections as they are currently available to the management of Continental. Therefore, these statements speak only as of the date they are made, and we undertake no obligation to update publicly any of them in light of new information or future events. Furthermore, although the management is of the opinion that these statements, and their underlying beliefs and expectations, are realistic as of the date they are made, no assurance can be given that the expected developments and effects will actually occur. Many factors may cause the actual development to be materially different from the expectations expressed here. Such factors include, for example and without limitation, changes in general economic and business conditions, fluctuations in currency exchange rates or interest rates, the introduction of competing products, the lack of acceptance for new products or services and changes in business strategy.
- All statements with regard to markets or market position(s) of Continental or any of its competitors are estimates of Continental based on data available to Continental. Such data are neither comprehensive nor independently verified. Consequently, the data used are not adequate for and the statements based on such data are not meant to be an accurate or proper definition of regional and/or product markets or market shares of Continental and any of the participants in any market.

